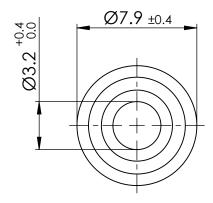
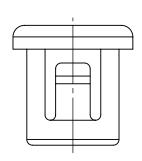
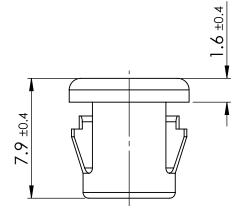
HOLE SIZE	MAX. PANEL THICK.
Ø6.4	1.6









MATERIAL: HEAT STABILIZED NYLON 6





© 2013 Essentra Components. All rights reserved. Registered in England, Company No. 547495.

Registered Office: Essentra plc

Langford Locks, Kidlington, Oxford, OX5 1HX

Condition of Sale can be found on our website: essentra.com.

Essentra Components does not warrant that the files will be error free and may create new versions ("Upgrades") at any time, which may correct such errors. Essentra Components has no obligation to notify you of such upgrades. Any upgraded file will be published to the website, when it becomes available.

You are not permitted to load any of the files on to a network server for the purposes of distribution to one or more other computer(s) on that network or to effect such distribution. Essentra Components shall not be liable for any loss or damage whatsoever or however caused, arising directly or indirectly from the use of the files.

UNCONTROLLED COPY

STATUS

APPROVED DRAWING

UNLESS OTHERWISE STATED

ALL DIMENSIONS IN MM				DO NOT SCALE		
LINEAR TOLERANCE				THIRD ANGLE PROJECTION		
<u>SIZE</u> 0-10 >10-30 >30-50	(0) ±0.5 ±0.5 ±0.5	(0.0) ±0.15 ±0.20 ±0.30	(0.00) ±0.10 ±0.15 ±0.20		_	
>50-50 >50-100 >100-200 >200-300 >300-500 >500	±0.8 ±1.5 ±2.0 ±3.0 ±5.0	±0.50 ±0.80 ±1.20 ±2.00 ±3.00	±0.25 ±0.40 ±0.80 ±1.00 ±1.50	ANGULAR TOLERANCE ±0.5 D UNSPECIFIED RADII 0.25mm DRAFT ANGLE 0.5 DEGREES DIMENSIONS IN BRACKETS [IN INCHES FOR REFERENCE C] ARE	
CREATE DATE 20	5.03.2	2021		SEE NOTES	MATERIAL	
	0362	362		BLACK '	COLOUR	
NUMBER 22	2MPC	2502			FINISH	
TITLE:						

SNAP FIT BUSHINGS 3.2 MM

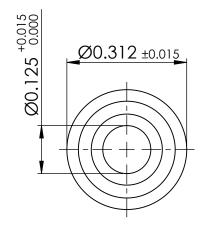
DWG. No.

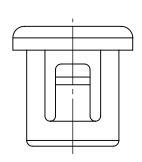
10362662

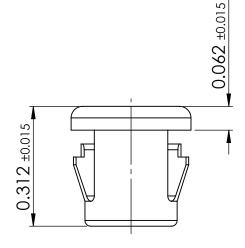
 SCALE
 SHEET
 ISSUE

 4:1
 1 of 2
 1

HOLE SIZE	MAX. PANEL THICK.
Ø0.250	0.062









NOTE:

MATERIAL: HEAT STABILIZED NYLON 6



© 2013 Essentra Components. All rights reserved. Registered in England, Company No. 547495.

Registered Office: Essentra plc

Langford Locks, Kidlington, Oxford, OX5 1HX

Condition of Sale can be found on our website: essentra.com.

Essentra Components does not warrant that the files will be error free and may create new versions ("Upgrades") at any time, which may correct such errors. Essentra Components has no obligation to notify you of such upgrades. Any upgraded file will be published to the website, when it becomes available.

You are not permitted to load any of the files on to a network server for the purposes of distribution to one or more other computer(s) on that network or to effect such distribution.

Essentra Components shall not be liable for any loss or damage whatsoever or however caused, arising directly or indirectly from the use of the files.

UNCONTROLLED COPY

STATUS

APPROVED DRAWING

UNLESS OTHERWISE STATED

0.1200 0.11211110							
ALL DIMEN	DO NOT SCALE						
LINEA	THIRD ANGLE PROJECTION						
SIZE	(0.00)	(0.000)	(0.0000)				
0 - 0.394	±0.020	±0.006	±0.004	(++++++++++++++++++++++++++++++++++++			
>0.394 - 1.181	±0.020	±0.008	±0.006				
>1.181 - 1.969	±0.020	±0.012	±0.008	<u>'</u>			
>1.969 - 3.937	±0.031	±0.020	±0.010	ANGULAR TOLERANCE			
>3.937 - 7.874	±0.059	±0.031	±0.016	±0.5 DEGREES UNSPECIFIED RADIT 0.010 inch			
>7.874 - 11.811	±0.079	±0.047	±0.031	DRAFT ANGLE 0.5 DEGREES DIMENSIONS IN BRACKETS []			
>11.811 - 19.685	±0.118	±0.079	±0.039	ARE IN INCHES FOR			
>19.685	±0.197	±0.118	±0.059	REFERENCE ONLY			
CREATE				MATERIAL			
DATE 26.03.2021			SEE I	NOTES			
ITEM CODE 10362662			BLAG	COLOUR COLOUR			
I 1036.	/hh/		∵ 1\				

SNAP FIT BUSHINGS 3.2 MM

DWG. No. 10362662

22MP02502

SCALE SHEET ISSUE 1:1 2 of 2

FINISH