



© 2013 Essentra Components. All rights reserved. Registered in England, Company No. 547495. Registered Office: Essentra plc Langford Locks, Kidlington, Oxford, OX5 1HX

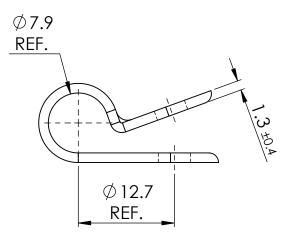
Condition of Sale can be found on our website: essentra.com.

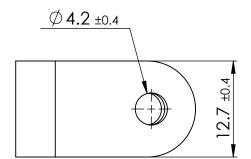
Essentra Components does not warrant that the files will be error free and may create new versions ("Upgrades") at any time, which may correct such errors. Essentra Components has no obligation to notify you of such upgrades. Any upgraded file will be published to the website, when it becomes available.

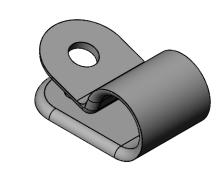
You are not permitted to load any of the files on to a network server for the purposes of distribution to one or more other computer(s) on that network or to effect such distribution. Essentra Components shall not be liable for any loss or damage whatsoever or however caused, arising directly or indirectly from the use of the files.

## UNCONTROLLED COPY

STATUS					
APPROVED DRAWING					
UNLESS OTHERWISE STATED					
ALL DIMENSIONS IN MM	do not scale				
LINEAR TOLERANCE	THIRD ANGLE PROJECTION				
$ \begin{array}{ c c c c c c c c c c c c c c c c c c c$					
$\begin{array}{cccccccccccccccccccccccccccccccccccc$	ANGULAR TOLERANCE ±0.5 DEGREES UNSPECIFIED RADII 0.25mm DRAFT ANGLE 0.5 DEGREES DIMENSIONS IN BRACKETS [] ARE IN INCHES FOR REFERENCE ONLY				
CREATE 24.03.2021	NYLON 6/6				
10361825					
NUMBER 22CC50C0312	- FINISH				
P STYLE CABLE CLAMP 7.9 MM					
DWG. No. 10361825	SCALE SHEET ISSUE 2:1 1 of 2 1				











© 2013 Essentra Components. All rights reserved. Registered in England, Company No. 547495. Registered Office: Essentra plc Langford Locks, Kidlington, Oxford, OX5 1HX

Condition of Sale can be found on our website: essentra.com.

Essentra Components does not warrant that the files will be error free and may create new versions ("Upgrades") at any time, which may correct such errors. Essentra Components has no obligation to notify you of such upgrades. Any upgraded file will be published to the website, when it becomes available.

You are not permitted to load any of the files on to a network server for the purposes of distribution to one or more other computer(s) on that network or to effect such distribution. Essentra Components shall not be liable for any loss or damage whatsoever or however caused, arising directly or indirectly from the use of the files.

## UNCONTROLLED COPY

APPROVED DRAWING					
UNLESS OTHERWISE STATED					
ALL DIMENSIONS IN inches			DO NOT SCALE		
LINEAR TOLERANCE				THIRD ANGLE PROJECTION	
<u>SIZE</u> 0 - 0.394 >0.394 - 1.181 >1.181 - 1.969	(0.00) ±0.020 ±0.020 ±0.020	(0.000) ±0.006 ±0.008 ±0.012	(0.0000) ±0.004 ±0.006 ±0.008		
>1.161 - 1.969 >1.969 - 3.937 >3.937 - 7.874 >7.874 - 11.811 >11.811 - 19.685 >19.685	$\pm 0.020$ $\pm 0.031$ $\pm 0.059$ $\pm 0.079$ $\pm 0.118$ $\pm 0.197$	±0.020	$\pm 0.010$ $\pm 0.016$ $\pm 0.031$ $\pm 0.039$ $\pm 0.059$	ANGULAR TOLERANCE ±0.5 DEGREES UNSPECIFIED RADII 0.010 inch DRAFT ANGLE 0.5 DEGREES DIMENSIONS IN BRACKETS [] ARE IN INCHES FOR REFERENCE ONLY	
DATE 24.03.2021		NYLON 6/6			
ITEM CODE 10361825					
NUMBER 22CC	C50C0	312	-	FINISH	
P STYLE CABLE CLAMP 7.9 MM					
DWG. No.	036	1825		SCALE SHEET ISSUE	

