



© 2013 Essentra Components. All rights reserved. Registered in England, Company No. 547495. Registered Office: Essentra plc Langford Locks, Kidlington, Oxford, OX5 1HX

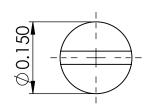
Condition of Sale can be found on our website: essentra.com.

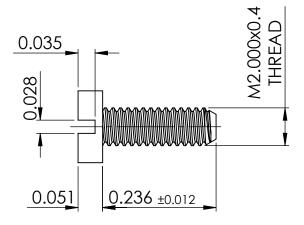
Essentra Components does not warrant that the files will be error free and may create new versions ("Upgrades") at any time, which may correct such errors. Essentra Components has no obligation to notify you of such upgrades. Any upgraded file will be published to the website, when it becomes available.

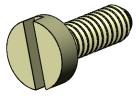
You are not permitted to load any of the files on to a network server for the purposes of distribution to one or more other computer(s) on that network or to effect such distribution. Essentra Components shall not be liable for any loss or damage whatsoever or however caused, arising directly or indirectly from the use of the files.

UNCONTROLLED COPY

APPROVED DRAWING								
UNLESS OTHERWISE STATED								
ALL DIM	ensio	NS IN	mm	do not scale				
LINEAR TOLERANCE				THIRD ANGLE PROJECTION				
<u>SIZE</u> 0-10mm >10-30 >30-50	(<u>0)</u> ±0.5 ±0.5 ±0.5	$\begin{array}{c ccccccccccccccccccccccccccccccccccc$						
>50-30 >50-100 >100-200 >200-300 >300-500 >500	±0.5 ±0.8 ±1.5 ±2.0 ±3.0 ±5.0	±0.50	0.50 ±0.25 ANGULAR TOLERANCE ±0.5 DEGREES 0.80 ±0.40 UNSPECIFIED RADII 0.25mm 1.20 ±0.80 DRAFT ANGLE 0.5 DEGREES 2.00 ±1.00 DIMENSIONS IN BRACKETS [] ARE					
	6.06.2	2023		PA66				
ITEM CODE 10396582								
legacy NUMBER 50M020040D006 -								
DWG. No. 10396582 SCALE SHEET ISSUE 5:1 1 of 2 1								







ESSENTRA COMPONENTS

© 2013 Essentra Components. All rights reserved. Registered in England, Company No. 547495. Registered Office: Essentra plc Langford Locks, Kidlington, Oxford, OX5 1HX

Condition of Sale can be found on our website: essentra.com.

Essentra Components does not warrant that the files will be error free and may create new versions ("Upgrades") at any time, which may correct such errors. Essentra Components has no obligation to notify you of such upgrades. Any upgraded file will be published to the website, when it becomes available.

You are not permitted to load any of the files on to a network server for the purposes of distribution to one or more other computer(s) on that network or to effect such distribution. Essentra Components shall not be liable for any loss or damage whatsoever or however caused, arising directly or indirectly from the use of the files.

UNCONTROLLED COPY

_ . . _ _ _

STATUS

APPROVED DRAWING								
UNLESS OTHERWISE STATED								
ALL DIMEN	DO NOT SCALE							
LINEA	R TOLE		THIRD ANGLE PROJECTION					
<u>SIZE</u> 0 - 0.394 >0.394 - 1.181 >1.181 - 1.969	(0.00) ±0.020 ±0.020 ±0.020	(0.000) ±0.006 ±0.008 ±0.012	(0.0000) ±0.004 ±0.006 ±0.008					
>1.969 - 3.937 >3.937 - 7.874 >7.874 - 11.811 >11.811 - 19.685 >19.685	± 0.031 ± 0.059 ± 0.079 ± 0.118 ± 0.197	± 0.020 ± 0.031 ± 0.047 ± 0.079 ± 0.118	± 0.010 ± 0.016 ± 0.031 ± 0.039 ± 0.059	ANGULAR TOLERANCE ±0.5 DEGREES UNSPECIFIED RADII 0.010 inch DRAFT ANGLE 0.5 DEGREES DIMENSIONS IN BRACKETS [] ARE IN INCHES FOR REFERENCE ONLY				
CREATE DATE 06.06	.2023	PA66						
ITEM CODE 10390	6582							
NUMBER 50MC	20040)D006	-	FINISH				
MACHINE SCREW NYLON								
DWG. No. 10396582 SCALE SHEET ISSUE 5:1 2 of 2 1								